



PLG8C Weefer Sound Speaker System

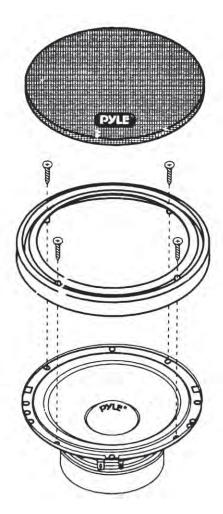
8" Midbass Woofer Sound Speaker System

Pro Loud Range Audio 600 Watt Peak Power w/ 4 Ohm Impedance and 45-4KHz Frequency Response for Car Component Stereo



PYLE PLG-SERIES SPEAKER IS A STATE OF THE ART PRODUCT CAREFULLY DESIGNED & MANUFACTURED FOR VEHICLE USE, AND HAS BEEN THOROUGHLY TESTED TO ENSURE CONSISTENT AND RELIABLE PERFORMANCE.

MOUNTING INSTRUCTIONS MIDWOOFERS



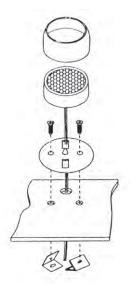
- 1. Using mounting template for speaker, mark the correct mounting loction by a pencil or pen.
- 2. Cut out the panel by this marking and drill 4 holes for the mounting bolts to pass through.
- 3. Separate the punching metal from the grill frame.
- 4. Connect the terminal of speaker to car audio correctly by using cord provided.
 Caution:

Be careful not to misconnect polarity.

- 5. Insert grill frame & speaker unit in the speaker mounting hole at the rear panel and fix speaker with bolts, screw & nuts provided.
- 6. Put the purching metal back with the grill frame.

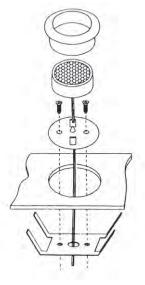
TWEETERS • SURFACE MOUNT

- Assemble each parts as above method.
 Put the tweeter unit into bracket and rotate clockwise unit the bracket.
- Before screwing up the bracket, investigate the layout of your automobile thoroughly.
 This it to check whether there is enough space for screw in behind and to check whether there is no electrical wiring in behind. Take care when working near the petrol line or hydraulic lines and electrical wiring.

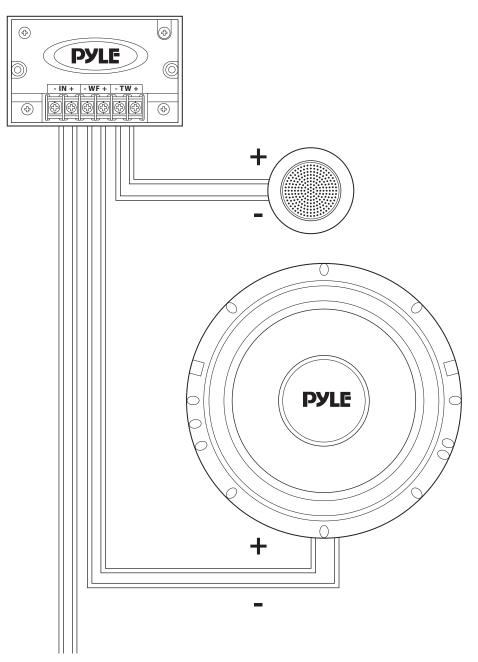


• FLUSH MOUNT

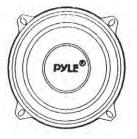
- Assmble each parts as above method.
 Put the tweeter unit into bracket and rotate clockwise unit the tweeter unit is locked to the bracket.
- Make 45mm diameter hole where you want to install. Before cutting hole, investigate the layout of check whether there is no electrical wiring in behind. Take care when working near to the petrol line or hydraulic lines and electrical wiring.
- 3. Push the assembled tweeter into the hole after connecting each wires.



WIRING INSTRUCTIONS



SPECIFICATIONS



TWEETER

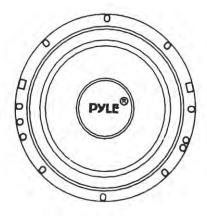
Frequency Response: 1.3K-22kHz Power Handling: 100 Watts Nominal Impedance: 4 Ohms SPL: 92 dB

PLG5C MIDWOOFER

Frequency Response: 60-6k Hz Power Handling: 300 Watts Nominal Impedance: 4 Ohms SPL: 89 dB

PLG6C MIDWOOFER

Frequency Response: 50-5k Hz Power Handling: 400 Watts Nominal Impedance: 4 Ohms SPL: 91 dB

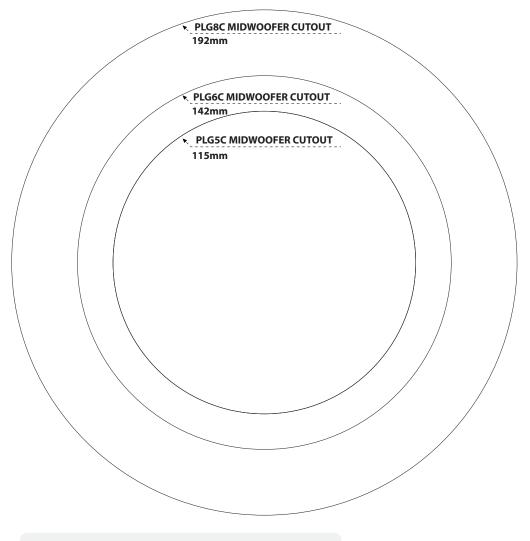


PLG8C MIDWOOFER

Frequency Response: 50-5k Hz Power Handling: 400 Watts Nominal Impedance: 4 Ohms SPL: 91 dB

TEMPLATE

PLG5C MIDWOOFER (115mm) / PLG6C MIDWOOFER (142mm) PLG8C MIDWOOFER (192mm)



What's in the Box:

- (2) 8" Midbass Woofer (2) Grills
- (2) Tweeters
- (2) Crossovers
- Wires
- Installation Hardware

Features:

- One Pair 8" Mid Bass Speaker:
- Standard 8" Sizes Fits OEM Locations
- Flush Surface or Swivel
- Yellow Color Poly Injection Cone
- Specially Treated Rubber
- Edge Suspension
- 1.25" High-Temperature Aluminum Voice Coil
- Rubber Magnet Boot Cover
- Non-Fatiguing Butyl Rubber Surround
- High-Temperature Aluminum Voice Coil
- Yellow High Strength Engineering Plastic Basket
- 40 Oz. Magnet Structure
- Includes Custom Grills, Wires and Installation Hardware
- One Pair Passive Crossover Network
- 12dB Octave Slope

Technical Specs:

- Construction Material: Ferrite Magnet
- Power Handling: 300Watts RMS/600 Watts Peak
- Impedance: 4 Ohm
- Magnet Weight: 40 Oz.
- Frequency Response: 45-4KHz
- Mounting Depth: 3.1"
- 3 Mounting Options: Flush, Surface, or Angle Mount
- Cut-out Size: Φ192 mm / 7.55"
- One Pair 0.5"Neodymium Dome Tweeter:
- 50 Watts RMS/100 Watts Peak
- Frequency Response:1.3K-22KHz
- Impedance:4 Ohms
- Product Dimensions (L x W x H): 8.6" x 8.6" x 4.2" -inches

PyleUSA.com



VISIT US ONLINE: Have a question? Need service or repair? Want to leave a comment? PyleUSA.com/ContactUs

Questions? Issues?

We are here to help! Phone: **(1) 718-535-1800** Email: **support@pyleusa.com**