# serenelife



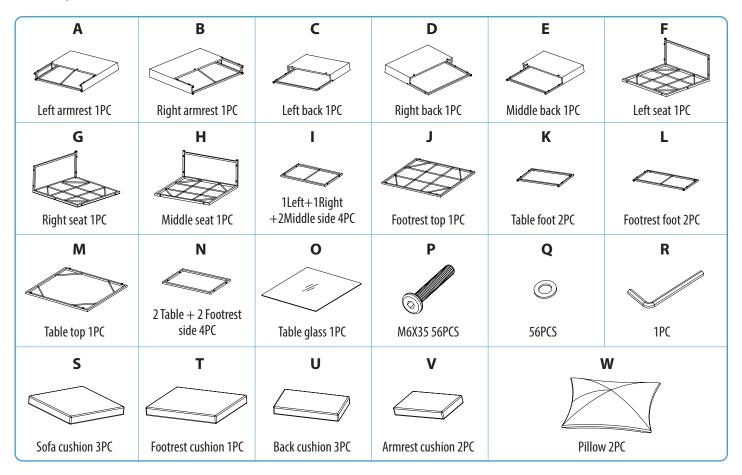
# SLOTFK9

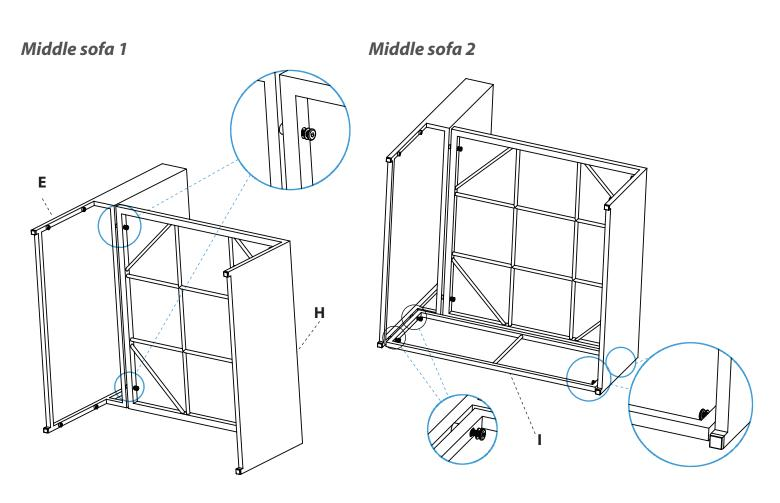
**5 Piece Patio PE Wicker Rattan Corner Sofa Set** 

Includes Ottoman Chair, Double-Seat Sofa with Glass-top Coffee Table

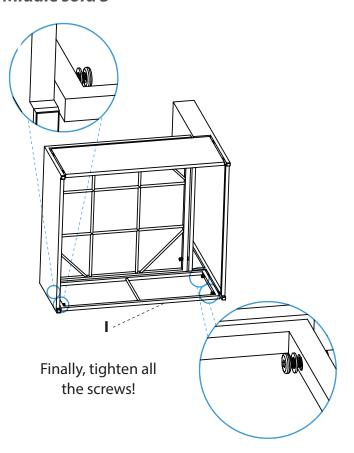
USER GUIDE

#### **Assembly Instruction:**

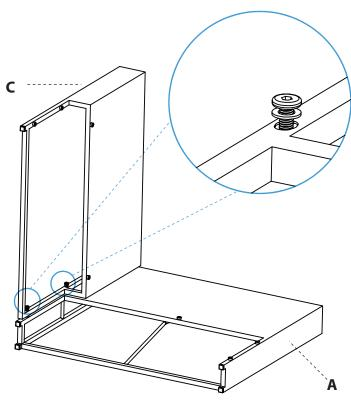




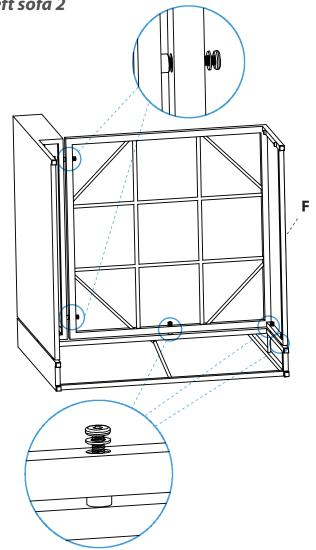
### Middle sofa 3



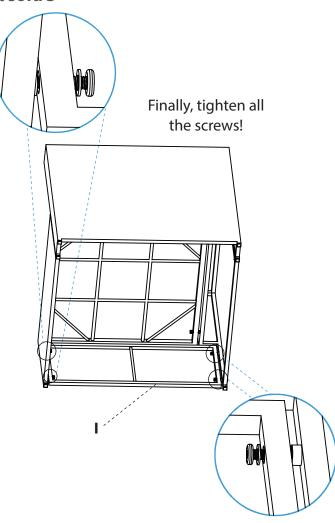
#### Left sofa 1



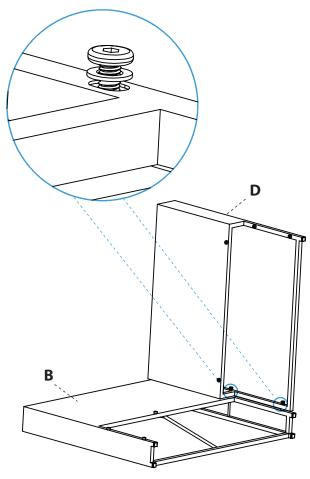
#### Left sofa 2



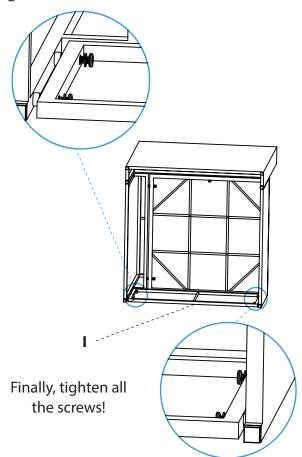
#### Left sofa 3

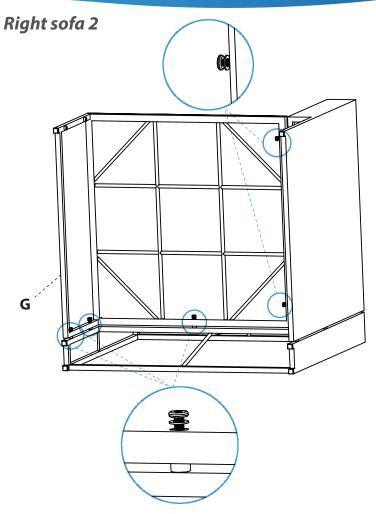


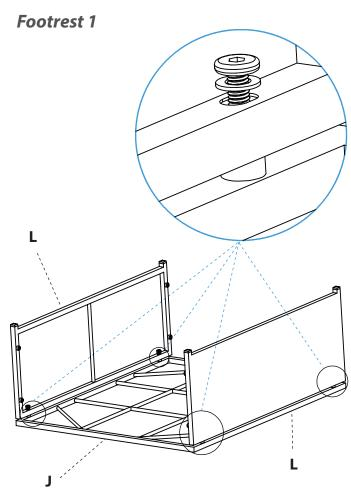


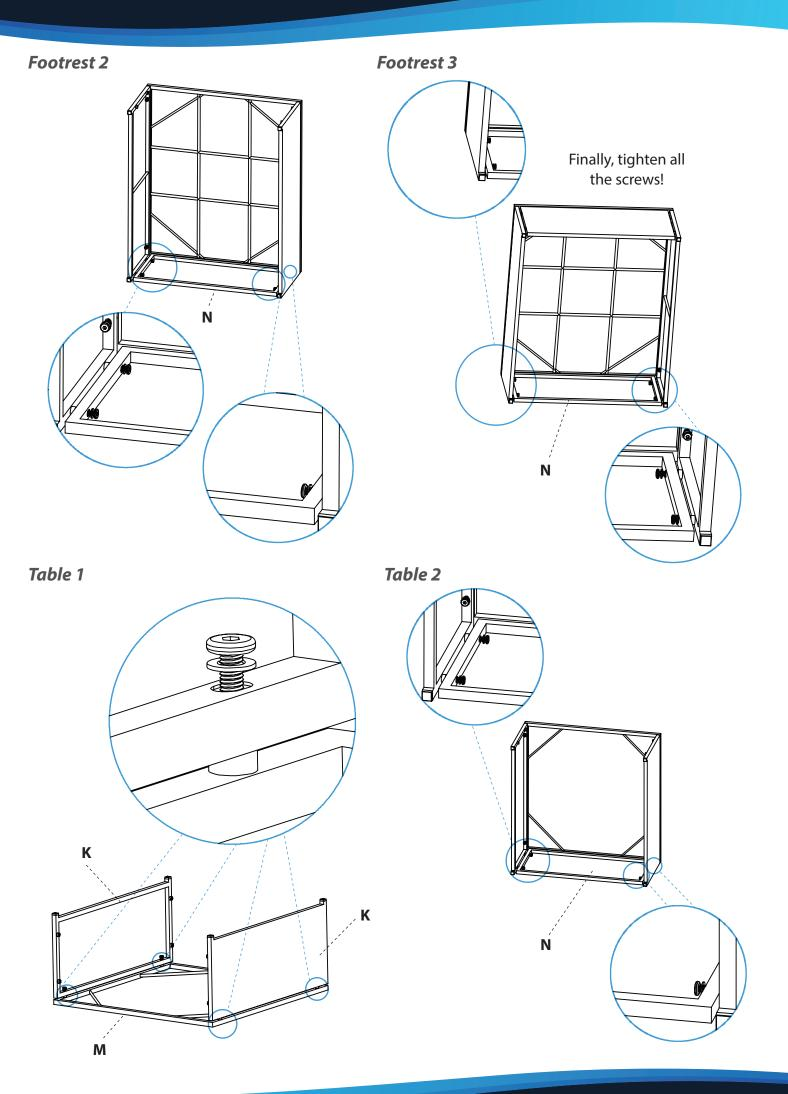


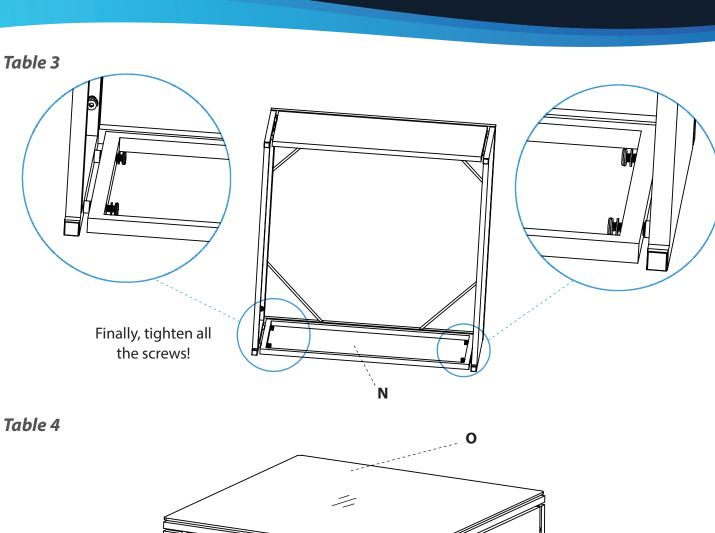
Right sofa 3

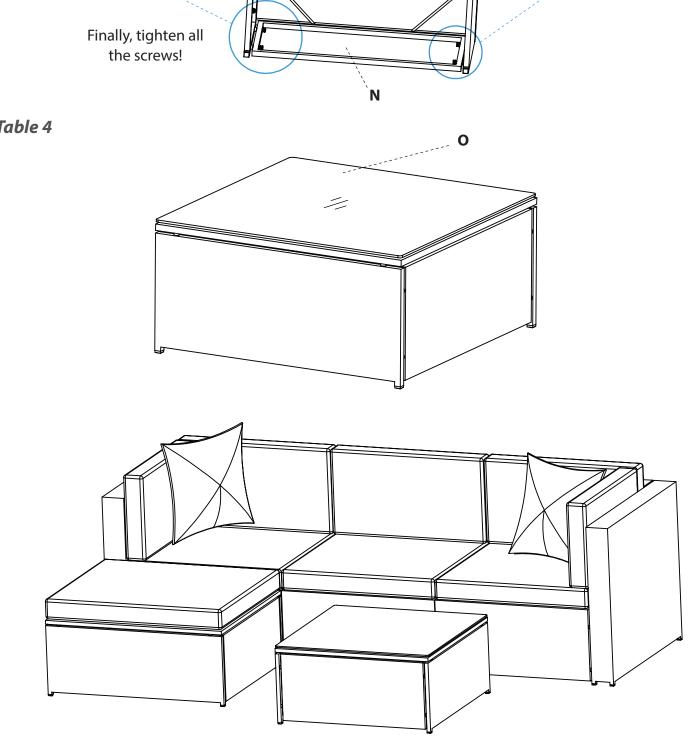












#### **Features:**

- Easy to Assemble and Move
- Modern Design for Modern Life
- Soft Cushions for Comfortable Sit
- Smooth and Very Relaxing
- Anti-rust and Anti-corrosion Treatment for Long Service Life
- Durable and Sturdy Rattan Wicker
- Easy to Assemble
- Tempered Glass Coffee Table
- Zipper Designed Cushion Covers for Easy Detachable
- Outdoor/Indoor Patio Furniture with Washable Cushions
- Comfortable Beige Seat Cushions made with Water-resistant Fabric
- Brown Weather-resistant Resin Wicker Rattan
- Durable Powder-coated Steel Frame
- Double Chair Offers a 500 lbs. Maximum Weight Capacity
- Ideal for Patio, Backyard, Porch, Garden, Poolside, Balcony or Pool Side Area

#### What's in the Box:

- (2) Corner Chair
- (1) Armless Chair
- (1) Ottoman Chair
- (1) Glass Coffee Table



This products can expose you to a chemical or group of chemicals, which may include "Lead (Pb)" which is known in the state of California to cause cancer, birth defects, or other reproductive harm. **WARNING:** For more info, go to https://www.p65warnings.ca.gov/.

#### **Technical Specs:**

- Construction Material: PE Rattan & Steel Frame
- Rattan Color: Brown
- Cushion: Beige Polyester Fabric and Sponge Padded
- Max. load capacity: 330 lbs
- Corner Chair Dimension (L x W x H): 29.1" x 29.1" x 25.4" -inches
- Armless Chair Dimension (L x W x H): 25.2" x 29.1" x 25" –inches
- Ottoman Chair Dimension (L x W x H): 25.2" x 29.1" x 12.2" –inches
- Table Dimension (L x W x H): 25.2" x 25.2" x 12.2" -inches
- Cushion for Corner Chair (W x D): 25.2" x 25.2" -inches
- Cushion for Armless Chair (W x D): 25.2" x 25.2" -inches
- Cushion for Ottoman Chair (W x D): 29.1" x 25.2" -inches



## **Questions? Issues?**

We are here to help!
Phone: (1) 718-535-1800
Email: support@pyleusa.com